Dear customers! We are from Ukraine!





When you purchase licenses of YouControl services, you help maintain access to information for all society.

YouControl is currently one of the few reliable sources of information that contains data from official registers both as at the beginning of the war, contains previously deleted data and has new ones from all available reliable sources. We do our best to support the functionality of our services, ensure data protection and further work with it.

Support Ukrainian business - renew your YouControl license for next year. You are also investing in building our partnerships with you.

Go to payment

ТОВ "АГРОФІРМА ПРОГРЕС-В"

LIMITED LIABILITY COMPANY "AGROFIRMA PROGRES-V"

Not in the process of dissolution



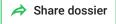
Included in the group ?

"Agroprosperis"











Lists 0

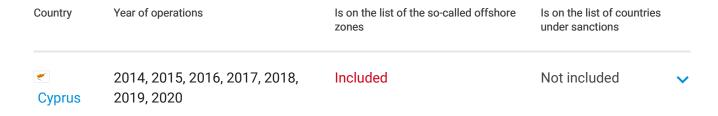
Foreign economic activities*

Important. These data can be obtained automatically directly to your accounting system. Find out more



Operations with separate jurisdictions





Exports

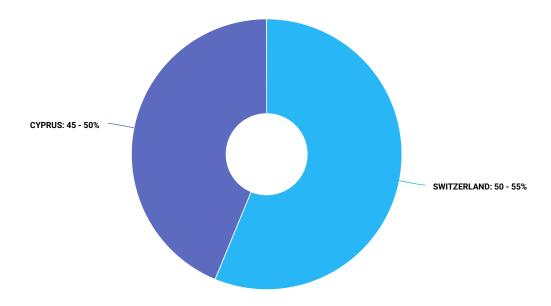


Geography, export



EXPORT REVENUES IN 2014 P.



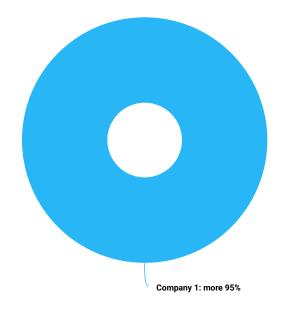


Country	EXPORT REVENUES	Contractors (quantity)	Operations (quantity)
SWITZERLAND	20 000 000 - 25 000 000	up to 3	3 - 5
CYPRUS	15 000 000 - 20 000 000	3 - 5	5 - 10

TOP-10 contractors, export

EXPORT REVENUES BY COMPANIES IN 2021 Y.

2021 2020 2019 2018 2017





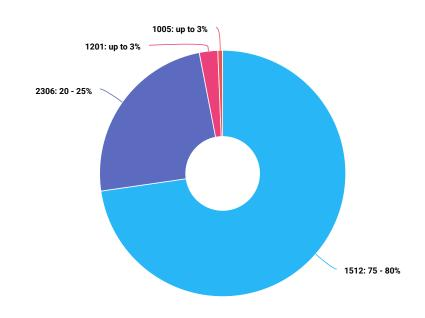
Contractors	EXPORT REVENUES	Operations (quantity)	
Company 1 TRADING COUNTRY: NOT DETERMINED	45 000 000 - 50 000 000	5 - 10	

Categories of goods, export

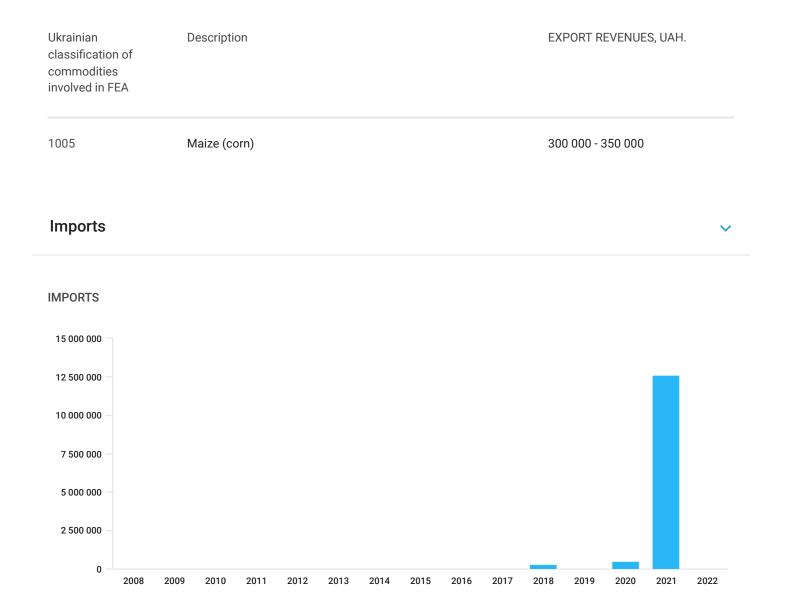



EXPORT REVENUES IN 2021 Y.

20212020201920182017

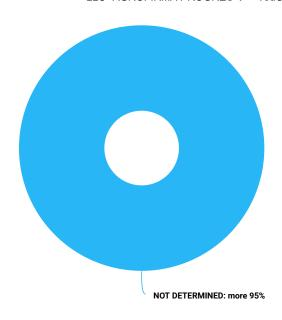


Ukrainian classification of commodities involved in FEA	Description	EXPORT REVENUES, UAH.	
1512	Sunflower-seed, safflower or cotton-seed oil and fractions thereof, whether or not refined, but not chemically modified	35 000 000 - 40 000 000	
2306	Oilcake and other solid residues, whether or not ground or in the form of pellets, resulting from the extraction of vegetable fats or oils, other than those of heading 2304 or 2305	10 000 000 - 15 000 000	^
1201	Soya beans, whether or not broken	1 000 000 - 1 500 000	









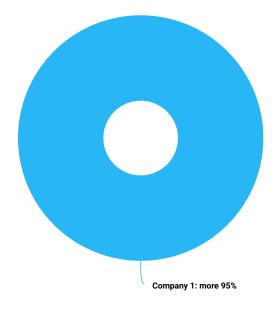
Country	Imports, UAH.	Contractors (quantity)	Operations (quantity)
NOT DETERMINED	10 000 000 - 15 000 000	up to 3	up to 3

TOP-10 contractors, import

~

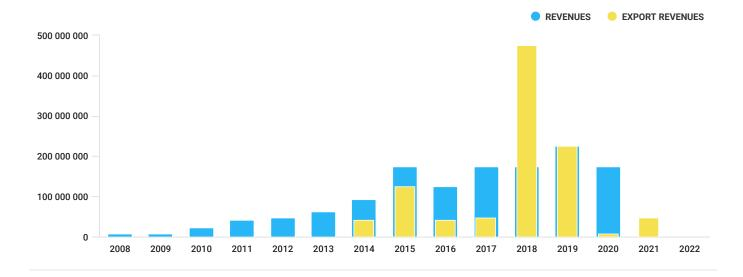
IMPORTS BY COMPANIES IN 2021 Y.

2021 2020 2018





Contractors		Imports, UAH.	Operations (quantity)
Company 1 TRADING COUNTRY:	NOT DETERMINED	10 000 000 - 15 000 000	up to 3
Categories of g	oods, import		~
IMPORTS IN 2021 Y.			2021 2020 2018
		3102: more 95%	
Ukrainian classification of commodities involved in FEA	Description	Imports, l	JAH.
3102	Mineral or chemical fertilisers, nitrogeno	ous 10 000 00	00 - 15 000 000
Income, UAH			Y



This analytical indicator shows the share of funds earned as a result of carrying out foreign economic activity in the revenues.

This diagram shows the level of contractor's dependence on the economic situation in the country and risks associated with the termination of export and import operations.

* Note for users!

Analytical information of the "Foreign economic activity" section of the YOUCONTROL System is only advisory. The formation of this data, the streamlining and arrangement of its components, as well as the construction of functional links between it and/or databases (compilations) created on its basis, and/or other data is the result of the work of the special software.

Analytical information of the "Foreign economic activity" section does not replace the existing official information, does not establish any facts or circumstances of legal significance, and cannot be used as expert, auditing, and other official conclusions.

The use of this data by any persons for making managerial, legal, financial, organizational, and any other decisions, actions (or inaction) is carried out by them solely at its discretion, and YOUCONTROL LLC is not responsible for their consequences.

